PRIME RETAIL LAND FOR LEASE

9600 Alternate A1A, Palm Beach Gardens, FL



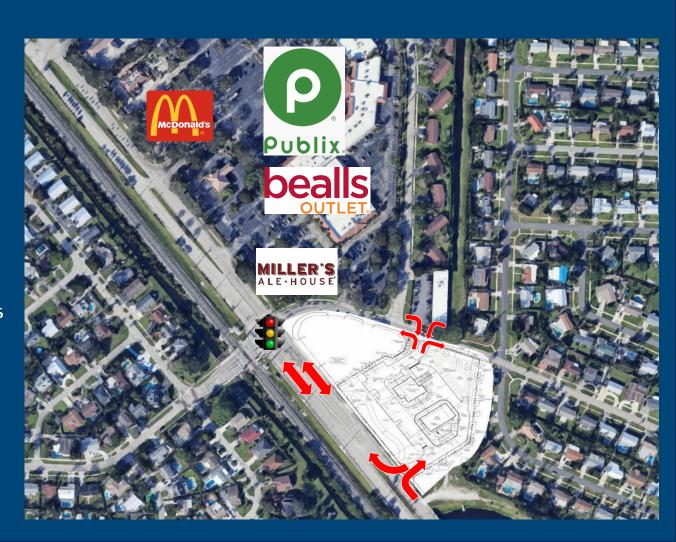
PROPERTY HIGHLIGHTS



- 1.93-acres of prime land located on Alternate A1A in Palm Beach Gardens.
- Zoned CG1
- Multiple site plans available including two building pads.
- 320' of frontage on A1A, which boasts strong traffic counts of 22,556 vehicles per day.
- Nearby national retailers include Publix, Bealls, Planet Fitness, Miller's Ale House, McDonalds, Subway, etc.

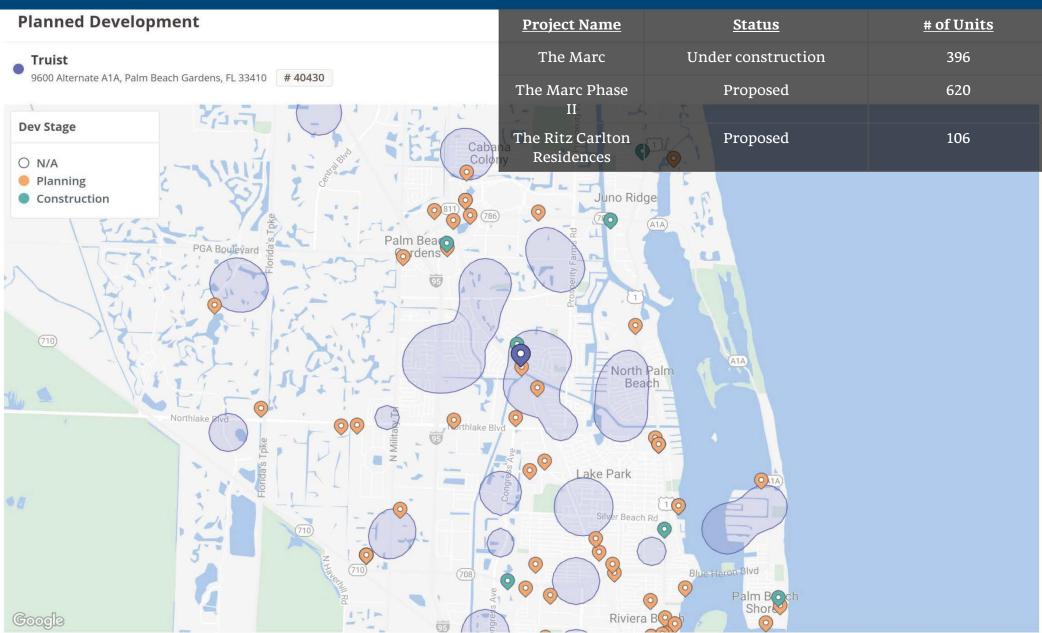
DEMOGRAPHICS

		1 Mile	3 Mile
### ##### ########	Population	11,557	89,272
	Households	10,100	58,288
Ä	Median Age	43.5	44.9
•••	Median HH Income	\$70,057	\$69,966
Ri-	Daytime Employees	8,151	69,548



RESIDENTIAL DEVELOPMENT IN AREA





Home locations are obfuscated for privacy and randomly placed within a census block. They do not represent actual home addresses.

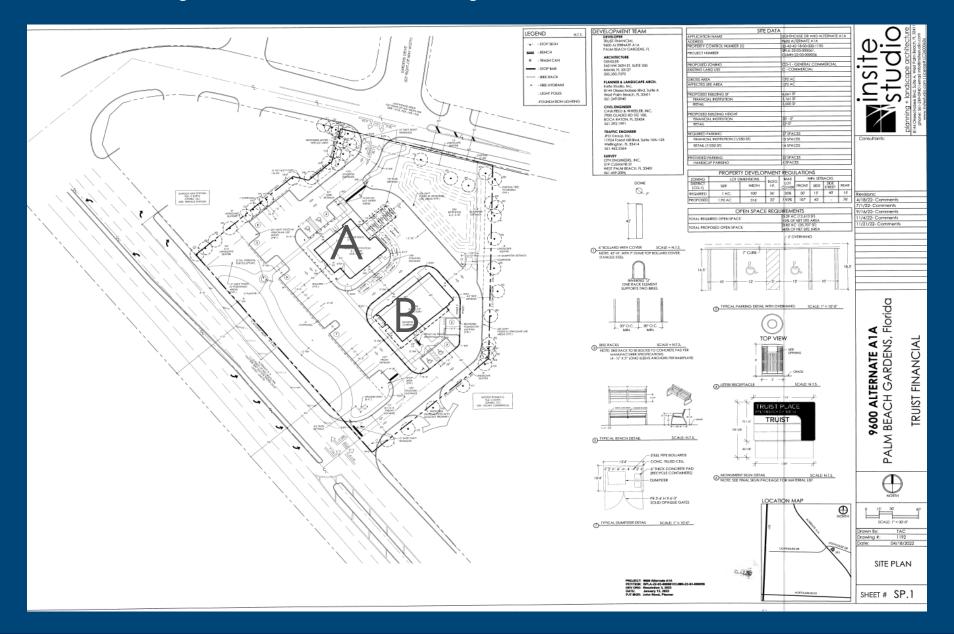


CONCEPTUAL SITE PLAN



Approved Site Plan for Two Buildings

- Building A: 3,161 SF financial institution with double lane drive
- Building B: 3,500 SF Retail/Medical building



ELEVATIONS BUILDING A







ELEVATIONS BUILDING B



Exterior Elevations - Retail Building



Exterior Elevations - Retail Building



SITE RENDERING





SITE RENDERING



